Press Release



March 28, 2024 transcosmos inc.

transcosmos announces the results of Global Online Shopping Survey in 8 Cities 2024

Not only Gen Z consumes for "Oshikatsu(*1)"! In Jakarta and Mumbai, all generations enjoy supporting their fave

transcosmos inc. (Representative Director, Co-presidents: Masaaki Muta, Takeshi Kamiya) conducted its proprietary Global Online Shopping Survey in 8 Cities 2024. This year's survey focused on differences in behavior and awareness when using online shopping site usage by Generation X, Y, and Z, and also covered "Cross Border E-Commerce" (Cross Border EC).

(*1)Oshikatsu is a Japanese slang mainly used for an enthusiastic support for idols or characters to whom one has a feeling of devotion.



Visit here for Global Online Shopping Survey in 8 Cities 2024 full report (no translation available): https://blog.trans-cosmos.co.jp/research/20240327_onlineshopping-survey.html

The survey revealed that generational differences affect certain types of online shopping behavior and attitudes, such as willingness to buy merchandise of their fave (Oshikatsu). On the other hand, the survey also found that differences in cities have a significant impact on consumer behavior. For example, in Jakarta and Mumbai, consumers across all generations showed a strong appetite in purchasing merchandise to support their fave. When it comes to the use of cross border e-commerce, Japan was one of the popular shopping destinations, particularly in Bangkok and Jakarta, boosted by media advertising.

Survey Overview

Method: Global online research panel, multilingual questionnaire (respective local language options available)

Regions: Tokyo (Japan), Shanghai (China), Seoul (South Korea), Mumbai (India), Bangkok (Thailand), Jakarta (Indonesia), New York (US), London (UK)

Respondents: Men and women aged between the ages of 11 and 58 years old that have used online shopping (made a purchase) in the past 12 months

Samples: 300 x 8 cities = Total 2,400

Period: February 15 to 25, 2024

Research agency: Cross Marketing, Inc.

■Key findings

1. Significant difference between Gen Z and X in Oshikatsu activity, while all generational in Jakarta and Mumbai actively buy merchandise of their fave

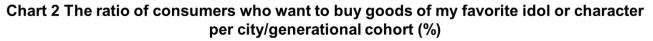
•The survey compared the differences in online shopping behaviors and attitudes among Gen X (born between 1965 and 1980), Gen Y (born between 1996 and 1981) and Gen Z (born between 1997 and 2012). The following behavioral patterns were common among all generations; 1) check reviews before purchasing; 2) place value on genuine products; 3) refer to review websites; 4) prefer to use virtual functions for trying on clothing or placing items using smartphones; and 5) prefer to shop from the same website.

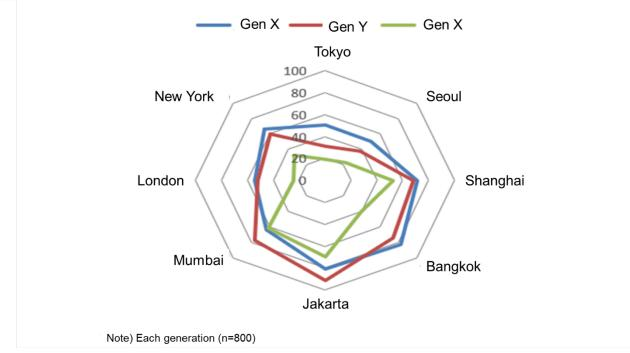
•A significant difference was seen between Gen Z and X in their willingness to "buy goods of my favorite idol or character," which ranked 6th among Gen Z, while remaining low at 18th for Gen X. When comparing by city, Gen Z tends to have the highest interest overall, with the exception of Jakarta and Mumbai showing Gen Y with the highest rate. In these two cities, Gen Z also showed a high interest, indicating that the purchase of favorite idol/character goods has become a popular trend among all generations.

Chart 1 Top 10 consumer attitudes and behavior on online shopping (Top 10 questions to which answer was Yes (%))

	Gen Z	Gen Y		Gen X				
1	I always check reviews before purchasing	81%	I place value on products that have a genuine warranty	86%	I place value on products that have a genuine warranty	85%		
2	I place value on products that have a genuine warranty	80%	I always check reviews before purchasing	81%	I always check reviews before purchasing	81%		
3	I refer to review websites more than a company's promotional materials	71%	I want to use virtual functions that allow me to try on clothing or temporarily place items using my smartphone	73%	I refer to review websites more than a company's promotional materials	69%		
4	I want to use virtual functions that allow me to try on clothing or temporarily place items using my smartphone	69%	I refer to review websites more than a company's promotional materials	72%	I place importance on the country of manufacture and the raw materials	69%		
5	I want to shop from the same website as much as possible	68%	I want to shop from the same website as much as possible	71%	I want to shop from the same website as much as possible	67%		
6	 I want to buy goods of my fav (idol or character) 	65%	I place importance on the country of manufacture and the raw materials	67%	I purchase environmentally friendly products, even if they cost a little more	58%		
7	I place importance on the country of manufacture and the raw materials	62%	I want to purchase products that are one of a kind	66%	I want to use virtual functions that allow me to try on clothing or temporarily place items using my smartphone	57%		
8	I want to purchase products that are one of a kind	61%	I purchase environmentally friendly products, even if they cost a little more	65%	I am willing to buy used goods if they are the products I want	55%		
9	I'd rather shop on brand websites rather than at malls	61%	I'd rather shop on brand websites rather than at malls	62%	I'd rather shop on brand websites rather than at malls	55%		
10	I want to get advice from experts (store clerks) via messenger or online chat	60%	I want to buy goods of my fav (idol or . character)	61%	I want to purchase products that are one of a kind	53%		

Note) Each generation (n=800)





2. Jakarta and Bangkok have high use of Japanese online shopping sites, triggered by media coverage

•Over 70% of respondents in Bangkok, Mumbai and Jakarta said they have used a cross border e-commerce site. Among all cities, the rate of use of Japanese shopping sites was particularly high in Bangkok (34%), followed by Jakarta (31%)

•In all seven cities, the most common reason given for using Japanese shopping sites was that they wanted to buy a "product/brand that is not available in my country". In Shanghai, Bangkok and Mumbai, many said they have used Japanese shopping sites because they wanted to purchase items that were "introduced as a good product on social media and blogs" and "featured in the media as a popular product abroad."

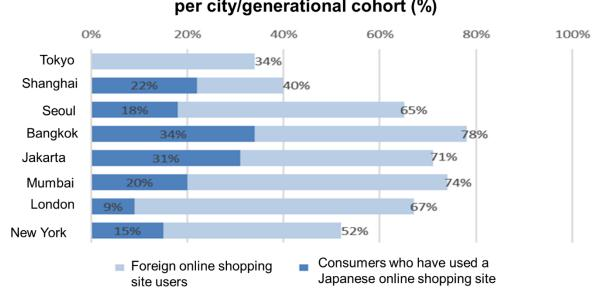


Chart 3 The ratio of consumers who use Japanese shopping websites per city/generational cohort (%)

Note) Each generation (n=300)

Chart 4 Reasons for using Japanese shopping websites (The ratio of respondents who answered Yes (%))

	Shanghai		Seoul		Bangkok		Jakarta		Mumbai		London		New York	
Product/brand that is not available in my country		41		54	79		72		71		68		62	
Cheaper than purchasing in my country		35		48		43		46		37		43		36
Thanks to the exchange rate, I was able to purchase it at a good price		32		33		41		42		51		32		22
Featured in the media as a popular product abroad		35		19		43		47		56		29		38
Introduced as a good product on social media and blogs		46		19		51		44		51		39		22
Purchased it on a trip and liked it		35		15		40		38		44		14		27
Received it as a gift/souvenir and liked it		9		17		36		28		19		14		13
To buy goods of my fav		12		19		32		22		24		7		24

Note) Shanghai (n=66); Seoul (n=54); Bangkok (n=102); Jakarta (n=93); Mumbai (n=59); London (n=28); New York (n=45)

"Although the age categories of Gen X, Y and Z differ slightly among countries and regions, they are based on the common global understanding that differences in the digital environment at each life-stage are reflected in purchasing behavior and consumer attitudes. "Our study revealed that cities have a significant influence over consumer purchasing decisions, and in many cases, even more than generational differences. This means, when selling abroad and via live-streaming commerce, businesses are required to understand the uniqueness of each city before responding to the differences between generations." commented Masashi Hagihara, an analyst at transcosmos Global Business Headquarters.

*transcosmos is a trademark or registered trademark of transcosmos inc. in Japan and other countries. *Other company names and product or service names used here are trademarks or registered trademarks of respective companies.

About transcosmos inc.

transcosmos launched its operations in 1966. Since then, we have combined superior "people" with up-to-date "technology" to enhance the competitive strength of our clients by providing them with superior and valuable services. transcosmos currently offers services that support clients' business processes focusing on both sales expansion and cost optimization through our 182 bases across 35 countries/regions with a focus on Asia, while continuously pursuing Operational Excellence. Furthermore, following the expansion of e-commerce market on the global scale, transcosmos provides a comprehensive One-Stop Global E-Commerce Services to deliver our clients' excellent products and services to consumers in 46 countries/regions around the globe. transcosmos aims to be the "Global Digital Transformation Partner" of our clients, supporting the clients' transformation by leveraging digital technology, responding to the everchanging business environment. Visit us here https://www.trans-cosmos.co.jp/english/

transcosmos inc. Public Relations & Advertising Department Email: pressroom@trans-cosmos.co.jp